

Age in Place Showers



Low Threshold Showers

Approximate prices are subject to Laurel Mountain terms and conditions of sale and may change without notice. 3/01/2019



Drain	Seat	ltem#	MSRP
RH	LH	639287	\$1,844
LH	RH	639308	1,844
Multi	Piece (3) - 4" Th	<u>reshold</u>
60" x 3	32" x 77	" - Handed	by SEAT



Drain	Seat	ltem#	MSRP
RH	LH	639290	\$1,844
LH	RH	639299	1,844
Multi	Piece (4) - 4" Th	<u>reshold</u>
60" x 31" x 77" - Handed by SEAT			




<u>Drain</u>	Seat	ltem#	MSRP
RH	LH	1295738	\$1,798
LH	RH	1295739	1,798
Multi	i Piece (4) - 4" Th	<u>reshold</u>
60" x 3	30" x 74	" - Handed	by SEAT

STANDARD FEATURES

ALL UNITS: Low threshold, sturdy shower base with textured floor, double reinforced ArmorCore walls, accessory shelves, accommodates shower doors, simple installation from front or rear, easy to clean high gloss premium AcrylX finish, limited lifetime warranty. Made in the **USA**

o **Loudon, Ramer, Almedia, & Coeburn**: Also includes 3 Stainless steel grab bars, chrome plated brass drain & stainless steel curtain rod.



Drain	Seat	ltem#	MSRP
RH	LH	639285	\$1,629
LH	RH	639307	1,629
Multi	i Piece (3) - 4" Th	<u>reshold</u>
60" x 32" x 77" - Handed by SEAT			



Drain	Seat	ltem#	MSRP
RH	LH	639291	\$1,629
LH	RH	639309	1,629
Multi Piece (4) - 4" Threshold			
60" x 31" x 77" - Handed hy SFΔT			



. ,	<u>rain</u>	Seat	item#	MSKP
Multi Piece (4) - 4" Threshold	RH	LH	1295745	\$1,873
	LH	RH	1295746	1,873
60" x 34" x 76" - Handed by SEAT	Multi	i Piece (4) - 4" Thr	eshold
	60" x 3	34" x 76	" - Handed	by SEAT

©2019 by Lowe's

All rights reserved. Lowe's and the gable design are registered trademarks of LF. LLC

Age in Place- Low Threshold Showers



<u>Seat</u>	ltem#	MSRP
RH	639312	\$1,844
LH	639297	1,844
<u>Multi Pie</u>	ece (3) - 4"	Threshold
48" x 36"	x 80" - Han	ded by SEAT



<u>Seat</u>	item#	IVISKP
RH	639301	\$1,629
LH	639289	1,629
Multi Pie	ece (3) - 4"	<u>Threshold</u>
48" x 36"	v 80″ - Han	ded by SEA



Drain	ltem#	MSRP
Center	711224	\$1,629

Multi Piece (4) - 3" Threshold 48" x 36" x 78"

STANDARD FEATURES

ALL UNITS: Low threshold, sturdy shower base with textured floor, double reinforced ArmorCore walls, accessory shelves, accommodates shower doors, simple installation from front or rear, easy to clean high gloss premium Acrylx finish, limited lifetime warranty. Made in the **USA**

- o **Spencer**: Also includes 3 Stainless steel grab bars, stainless steel curtain rod and chrome plated brass drain.
- o Jackson: Also includes 3 White grab bars, white curtain rod, & Chrome plated brass drain.
- o Collinwood, Doyle, & Benville: Also includes a Chrome plated brass drain.



Drain	ltem#	MSRP	
RH	711228	\$1,629	
LH	711216	1,629	
<u>Multi Pie</u>	ce (5) - 4"	Threshold	
50" x 30" x 79" - Handed by DRAIN			



<u>Drain</u>	ltem#	MSRP	
RH	639306	\$1,844	
LH	639296	1,844	
Multi Pie	ece (5) - 4	" Threshold	
60" x 30" x 79" - Handed by DRAIN			

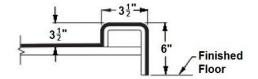


Seat	ltem#	MSRP	
RH	1295752	\$1,524	
LH	1295751	1,524	
<u>One</u>	e Piece - 3" Thr	<u>eshold</u>	
60" x 34" x 80" - Handed by SFA1			

Age in Place-Low & Standard Threshold Showers

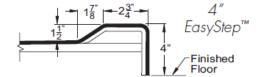
STANDARD THRESHOLD

Laurel Mountain has recently added Standard Entry showers units to their offering. (See Below)



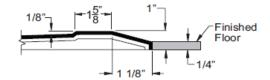
LOW THRESHOLD SHOWERS

Laurel Mountain offers a variety of low threshold showers with a 3" or 4" thresholds. (Pages 1 & 2)



BARRIER FREE / ZERO THRESHOLD SHOWERS

The Zero / Barrier Free showers from Laurel Mountain are the solution for walk-in and roll-in bathing. The showers have 1/2" – 1 1/8" threshold / curbs that bevel to 1/4". (Pages 4-10)



STANDARD FEATURES

ALL UNITS: Sturdy shower base with textured floor, double ArmorCore reinforced walls, accessory shelves, 3 stainless steel grab bars, stainless steel curtain rod, chrome plated brass drain, accommodates shower doors, simple 1-piece installation, easy to clean high gloss premium Acrylx finish, limited lifetime warranty.

Made in the USA

o Amherst: Also includes two seats.



Seat	Item#	MSRP
LH	1295741	\$1,524
RH	1295742	1,524
One P	iece - 6" Th	reshold
50" x 36" x 76" - Handed by SEAT		



Seat	Item#	MSRP
LH	1295747	\$1,524
RH	1295748	1,524
One P	iece - 6" Th	reshold
60" x 36" x 76" - Handed by SEAT		



<u>Drain Item# MSRP</u> Center 1295740 \$1,824

Multi Piece (3) - 6" Threshold 60" x 34" x 72" - Handed by DRAIN

${\it Age in Place}$ - Barrier Free / Zero Threshold Showers



 Drain
 Item#
 MSRP

 Center
 711223
 \$1,995

 Multi Piece (5)
 - 3/4" Threshold

 60" x 30" x 78"



<u>Drain</u>	ltem#	MSRP
Center	661464	\$2,285
Multi Piece	(5) - 3/4	' Threshold
60" x 30" x 78"		



 Drain
 Item#
 MSRP

 Center
 661474
 \$2,990

 Multi Piece (5) - 3/4" Threshold
 60" x 30" x 78"

STANDARD FEATURES

ALL UNITS: Barrier free, zero threshold, patented pre-leveled base w/ steel rod reinforcement, textured floor, double reinforced ArmorCore walls, collapsible dam, chrome plated brass drain, curtain rod & weighted curtain, 3 integral shelves, attractive, easy to clean high gloss premium Acrylx finish, simple installation from front or rear, limited lifetime warranty.

- o Ridgely II & Jakeston II: Includes 3 Stainless steel grab bars.
- o Ridgely III & Jakeston III: Includes everything above and padded seat, mixing valve, hand shower, and slide bar.



Drain	ltem#	MSRP
RH	711239	\$1,995
LH	711227	1,995
Multi Pie	ece (5) - 1"	<u>Threshold</u>
50" x 30" x	. 78" - Hande	ed by DRAIN



Drain	ltem#	MSRP
RH	661473	\$2,285
LH	661470	2,285
<u>Multi Pie</u>	ece (5) - 1"	<u>Threshold</u>
60" x 30" x 78" - Handed by DRAIN		



<u>Drain</u>	ltem#	<u>MSRP</u>
RH	661466	\$2,990
LH	661463	2,990
Multi Pie	ece (5) - 1"	<u>Threshold</u>
50" x 30" >	k 78" - Hand	ed by DRAIN

${\it Age~in~Place} ext{-}$ Barrier Free / Zero Threshold Showers



 Drain
 Item#
 MSRP

 Center
 711218
 \$2,065

 Multi Piece (5)
 3/4" Threshold

 60" x 33" x 78"



Drain	ltem#	MSRP
Center	661467	\$2,355
Multi Piece	(5) - 3/4	4" Threshold
60" x 33" x 78"		



 Drain
 Item#
 MSRP

 Center
 661459
 \$3,060

 Multi Piece (5)
 - 3/4" Threshold

 60" x 33" x 78"

STANDARD FEATURES

ALL UNITS: Barrier free, Zero threshold, patented pre-leveled base with steel rod reinforcement, textured floor, double reinforced ArmoreCore walls, collapsible dam, chrome plated brass drain, curtain rod w/ weighted curtain, 3 integral shelves, attractive, easy to clean high gloss premium Acrylx finish, simple installation from front or rear, limited lifetime warranty.

- o Sardis II & Williston II: Includes 3 Stainless steel grab bars.
- o Sardis III & Williston III: Includes everything above and padded seat, mixing valve, hand shower, and slide bar.



<u>Drain</u>	ltem#	MSRP
RH	711234	\$2,065
LH	711237	2,065
Multi Pie	ece (5) - 1"	<u>Threshold</u>
50" x 33" x	. 78" - Hande	ed by DRAIN



<u>Drain</u>	ltem#	MSRP
RH	661460	\$2,355
LH	661465	2,355
Multi Pie	ece (5) - 1"	<u>Threshold</u>
60" x 33" x	78" - Hande	ed by DRAIN



<u>Drain</u>	ltem#	MSRP
RH	661471	\$3,060
LH	661475	3,060
<u>Multi Pie</u>	ece (5) - 1"	<u>Threshold</u>
60" x 33" x	78" - Hand	ed by DRAIN

${\it Age in Place}$ - Barrier Free / Zero Threshold Showers



 Drain
 Item#
 MSRP

 Center
 711219
 \$2,135

 Multi Piece (5)
 - 7/8" Threshold

 60" x 36" x 78"



<u>Drain</u>	ltem#	MSRP
Center	725748	\$2,425
Multi Piece	e (5) - 7/8"	Threshold
60" x 36" x 78"		



 Drain
 Item#
 MSRP

 Center
 725752
 \$3,130

 Multi Piece (5) - 7/8" Threshold

 60" x 36" x 78"

STANDARD FEATURES

ALL UNITS: Barrier free, Zero threshold, patented pre-leveled base with steel rod reinforcement, textured floor, double reinforced ArmorCore walls, collapsible dam, chrome plated brass drain, curtain rod w/ weighted curtain, 3 integral shelves, attractive, easy to clean high gloss premium Acrylx finish, simple installation from front or rear, limited lifetime warranty.

- o Erwin II & Gleason II: Includes 3 Stainless steel grab bars.
- o Erwin III & Gleason III: Includes everything above and padded seat, mixing valve, hand shower, and slide bar.



<u>Drain</u>	ltem#	MSRP
RH	711240	\$2,135
LH	711229	2,135
<u>Multi Pie</u>	ece (5) - 1"	<u>Threshold</u>
50" x 36" x	78" - Hande	ed by DRAIN



<u>Drain</u>	Item#	MSRP
RH	661468	\$2,425
LH	661472	2,425
Multi Piece (5) - 1" Threshold		
60" x 36" x 78" - Handed by DRAIN		



<u>Drain</u>	ltem#	<u>MSRP</u>
RH	661461	\$3,130
LH	661534	3,130
Multi Pie	ece (5) - 1"	<u>Threshold</u>
50" x 36" x	(78" - Hand	ed by DRAIN

Age in Place-Barrier Free / Zero Threshold Showers



 Drain
 Item#
 MSRP

 Center
 711225
 \$2,580

 Roll In Unit

 Multi Piece (5)
 - 1 1/8" Threshold

 60" x 48" x 78"



 Drain
 Item#
 MSRP

 Center
 711235
 \$2,155

Multi Piece (5) - 1" Threshold 50" x 50" x 78"

STANDARD FEATURES

ALL UNITS: Barrier free, Zero threshold, patented pre-leveled base with steel rod reinforcement, textured floor, double reinforced ArmorCore walls, collapsible dam, chrome plated brass drain, curtain rod w/ weighted curtain, integral shelf/shelves, attractive, easy to clean high gloss premium Acrylx finish, simple installation from front or rear, limited lifetime warranty.

Made in the USA

- o Bartlett II: Includes 3 Stainless steel grab bars.
- o Bartlett III: All standard features & Bartlett II features, plus a padded seat, mixing valve, hand shower w/ slide bar.



 Drain
 Item#
 MSRP

 Center
 711232
 \$1,825

 Multi Piece (4)
 - 7/8" Threshold

 48" x 36" x 78"



 Drain
 Item#
 MSRP

 Center
 725751
 \$2,115

 Multi Piece (4)
 - 7/8" Threshold

 48" x 36" x 78"



 Drain
 Item#
 MSRP

 Center
 725753
 \$2,820

 Multi Piece (4) - 7/8" Threshold

 48" x 36" x 78"

Age in Place-Barrier Free / Zero Threshold Showers



<u>Drain</u>	ltem#	MSRP
RH	711231	\$1,995
LH	711220	1,995
<u>Multi Pie</u>	ce (5) - 1"	Threshold
54" x 30" x 78" - Handed by DRAIN		



<u>Drain</u>	ltem#	MSRP
RH	1362523	\$2285
LH	1362522	\$2285
<u>Multi Pie</u>	ce (5) - 1" T	hreshold
54" x 30" x 78" - Handed by DRAIN		



<u>Drain</u>	ltem#	MSRP
RH	1362519	\$2990
LH	1362525	\$2990
<u>Multi Pie</u>	ce (5) - 1" T	<u> Threshold</u>
54" x 30" x	78" - Hande	d by DRAIN

STANDARD FEATURES

ALL UNITS: Barrier free, Zero threshold, patented pre-leveled base with steel rod reinforcement, textured floor, double reinforced ArmorCore walls, collapsible dam, chrome plated brass drain, curtain rod w/ weighted curtain, 3 integral shelves, attractive, easy to clean high gloss premium Acrylx finish, simple installation from front or rear, limited lifetime warranty. Made in the **USA**

- o Harriman II & Obion II: Includes 3 Stainless steel grab bars.
- o Harriman III & Obion III: Includes everything above and padded seat, mixing valve, hand shower, and slide bar.



<u>Drain</u>	ltem#	MSRP
RH	711238	\$2,135
LH	711222	\$2,135
Multi Pie	ce (5) - 1"	Threshold
4" x 36" x 78" - Handed by DRAIN		



<u>Drain</u>	ltem#	MSRP
RH	1362526	\$2425
LH	1362521	\$2425
<u>Multi Pie</u>	ece (5) - 1"	<u>Threshold</u>
54" x 36" x	78" - Hande	ed by DRAIN



<u>Drain</u>	item#	MSKP
RH	1362524	\$3130
LH	1362520	\$3130
Multi Pie	ce (5) - 1" ⁻	<u>Threshold</u>
54" x 36" x	78" - Hande	ed by DRAIN

Age in Place – Barrier Free / Roll In Showers





Seat	ltem#	MSRP
RH	639294	\$2,335
LH	639304	2,335
One Piece - 3/4" Threshold		
2" x 33" x 79" - Handed by SEAT		



Seat	Item#	MSRP
RH	639292	\$2,395
LH	639302	2,395
One Pie	ce - 3/4"	<u>Threshold</u>
63" x 34" x 79" - Handed by SEAT		



STANDARD FEATURES

ALL UNITS: Barrier free, Zero threshold, roll in shower, steel rod reinforced base with textured floor, double reinforced ArmorCore walls, curtain rod, premium weighted shower curtain, chrome plated brass drain, collapsible dam, limited lifetime warranty.

Made in the USA

- o Cowan: Includes three white grab bars & integral shelves, high gloss tile pattern, gelcoat/fiberglass construction.
- o Whitwell: Includes a fold up seat, two stainless steel grab bars, two integral shelves, smooth high gloss finish, premium gelcoat/fiberglass construction, meets ADA Standards.
- o Vanleer: Includes a fold up seat, two white grab bars, high gloss finish, meets ADA standards, gelcoat/fiberglass.
- o Toone: Includes a fold up seat, two stainless steel grab bars, high gloss finish, meets ADA standards, AcrylX finish / fiberglass construction.





Seat	ltem#	MSRP
Right	639313	\$3,310
Left	639310	3,310
One Pied	ce - 7/8" TI	<u>hreshold</u>
64" x 30" x	: 82" - Hand	led by Seat



<u>Drain</u>	ltem#	MSRP_
Right	639311	\$1,983
Left	639314	1,983
Multi Piec	e (5) - 1" T	<u>hreshold</u>
60" v 31" v 7	'8" – Hande	d by DRAIN



Age in Place-Barrier Free / Transfer Showers





<u>Valve</u>	ltem#	MSRP			
RH	639303	\$2,655			
LH	639293	2,655			

Multi Piece (3)

5/8" Threshold 40" x 38" x 78" Handed by VALVE



2,350

639305 **One Piece**

5/8" Threshold 39" x 39" x 77" Handed by VALVE



STANDARD FEATURES

ALL UNITS: Barrier free, zero threshold, transfer shower, fold up seat, steel rod reinforced base with textured floor, double reinforced ArmorCore walls, curtain rod, premium weighted shower curtain, chrome plated brass drain, collapsible dam, meets ADA standards, limited lifetime warranty.

Made in the USA

o Huntland & Parson: Includes two stainless steel grab bars, high gloss smooth finish, AcrylX finish / fiberglass construction.

ADA SHOWERS - ROLL IN & TRANSFER

Roll In Showers (minimum 60" x 30" inside dimension)

ADA Roll in Showers are wheel chair accessible. They provide lots of room, making it easier to maneuver in a wheelchair.

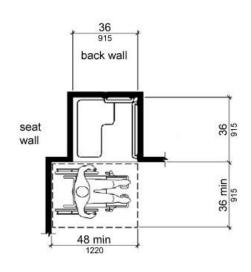
Some jurisdictions specify an ADA compliant handicapped accessible shower with a minimum 60"x36" inside dimension so that the caregivers can easily assist.

ADA Transfer Showers (minimum 36" x 36" inside dimension)

ADA Transfer Shower are designed so the user can transfer onto a fold down shower bench from a wheelchair parked outside the shower unit.

To comply with ADA requirements ADA Transfer Showers must be properly accessorized.

The following diagram illustrates the 48" clear floor space to transfer from a wheelchair to the shower seat. ADA transfer showers can be ordered with a recessed receiver flange on the seat side to accommodate a parallel wall.



Age in Place- One Piece & Multi-Piece Tub Showers



 Drain
 Item#
 MSRP

 RH
 1295744
 \$1,705

 LH
 1295743
 1,705

 One Piece

 60" x 32" x 78" - Handed by DRAIN



Drain	ltem#	MSRP
RH	1295754	\$1,751
LH	1295753	1,751
	One Piece	

60" x 32" x 80" - Handed by DRAIN

PHENIX

<u>Dra</u>	in I	tem#	MSRP
RH	12	95760	\$1,797
LH	12	95759	1,797
	<u>Or</u>	ne Piece	
)" x 32	y" x 76"	' - Hande	ed by DRAIN

STANDARD FEATURES

ALL UNITS: Double reinforced ArmorCore walls, three stainless steel grab bars, steel curtain rod, limited lifetime warranty.



<u>Drain</u>	ltem#	MSRP
RH	1295758	\$1,458
LH	1295757	1,458
	One Piece	
6	50" x 30" x 72	<u>2"</u>
На	nded by DR	AIN



<u>Drain</u>	ltem#	MSRP
RH	1295762	\$1,535
LH	1295761	1,535
	One Piece	
<u>e</u>	50" x 30" x 7	<u>2"</u>
На	anded by DR	AIN



Drain	item#	MSKF
RH	1295750	\$1,82
LH	1295749	1,82
<u>N</u>	Multi-Piece (<u>3)</u>
<u>6</u>	0" x 30" x 72	<u>2"</u>
На	nded by DR	AIN



<u>Drain</u>	ltem#	<u>MSRP</u>					
RH	1295756	\$1,748					
LH	1295755	1,748					
Multi-Piece (3)							
6	0" x 30" x 72	<u>2"</u>					
<u>Ha</u>	nded by DRA	<u>AIN</u>					



Age in Place-Showers Quick Reference Guide



Length	Width	Model	Drain	Standard	Low	Zero	Tub &	Grab	Bars &	Transfer	Roll	Page
			Location	Entry	Entry	Entry	Shower	Bars	Seat	Shower	In	
39	39	Parson	Center			X		Х	X	X		10
40	38	Huntland	Center			X		Х	X	Х		10
48	36	Bartlett, II, III	Center			Х		Х	Х	Х		7
48	36	Spencer	Center		Х			Х	Х			2
48	36	Benton	Center		Х							2
48	36	Collinwood	Center		Х							2
54	30	Harriman, II, III	L/R			Х		Х	Χ			7
54	36	Obion, II, III	L/R			X		Х	X			7
60	30	Almedia	L/R		Χ			Χ	X			1
60	30	Jackson	L/R		Χ			Х				1
60	30	Ridgely, II, III	Center			X		Х	X	Х	Х	3
60	30	Jakeston, II, III	L/R			X		Х	Χ	Х	Х	3
60	30	Phenix	L/R				Х	Х				11
60	30	Stuart	L/R				Х	Х				11
60	30	Duffield	L/R				Х	Х				11
60	30	Parksley	L/R				Х	Х				11
60	30	Pembroke	L/R				Х	Х				11
60	31	Ramer	L/R		Х			Х	Х			1
60	31	Cowan	L/R			Х		Х			Х	9
60	31	Slayden	L/R		Х							1
60	32	Loudon	L/R		Х			Х	Х			1
60	32	Atwood	L/R		Х							1
60	32	Cheriton	L/R				Х	Х				1
60	32	Luray	L/R				Х	Х				1
60	33	Doyle	L/R		Х							2
60	34	Coeburn	L/R		Х			Х	Х			1
60	34	Keller	Center		Х			Х	Х			3
60	34	Amherst	Center	Х				Х	Х			3
60	33	Sardis, II, III	Center			Х		Х	Х	Х	Х	4
60	33	Williston, II, III	L/R			Х		Х	Х	Х	Х	4
60	36	Erwin, II, III	Center			Х		Х	Х	Х	Х	5
60	36	Gleason, II, III	L/R			Х		Х	Х	Х	Х	5
60	36	Ashland	Center	Х				Χ	Х			3
60	36	Dendron	L/R	Х				Х	Х			3
62	33	Whitwell	Center			Х		Х	Х		Х	9
63	34	Vanleer	Center			Х		Х	Х		Х	9
64	30	Toone	Center			Х		Χ	Х		Х	9

Contact a Certified Aging in Place Specialist!

1-800-930-0050 or info@lmbath.com

Available 6:00am - 6:00pm EST

July, 2019